

Reading Wikipedia in the Classroom

Using Wikipedia to foster media and information literacy skills



Welcome!

We are glad you are interested in learning more about Wikipedia and its role in the classroom. This educational resource will show you how to examine a Wikipedia article, identify its main elements, and assess the quality of the information it contains. You will also learn new ways to help your students develop key 21st century skills through Wikipedia.

Let's start with some basic concepts:



What is Wikipedia?


Wikipedia is the free online encyclopedia that anyone can edit. It is available in 300 languages and it is part of a larger group of free knowledge projects supported by the Wikimedia Foundation. Like other encyclopedias, Wikipedia should be used as a starting point in our quest for knowledge. You and your students are probably using it already!

Who writes Wikipedia?



Volunteers from all parts of the world and different fields of expertise contribute their knowledge to build Wikipedia. For example, volunteers from Bolivia work collaboratively to create content and upload multimedia resources about their own history, cultural traditions, and monuments for the world to see. Part of this community also carries out offline and online activities that train people and institutions to contribute to Wikipedia.

How reliable is it?



Research⁽¹⁾ carried out in 2005 revealed that Wikipedia is as accurate as the Encyclopedia Britannica. While not all articles in Wikipedia have the same quality, the best way to make the most out of this resource is to understand its behind-the-scenes community and practices, and how to assess the information it contains. This brochure teaches you exactly that and how to guide your students to make the most of a fantastic resource.

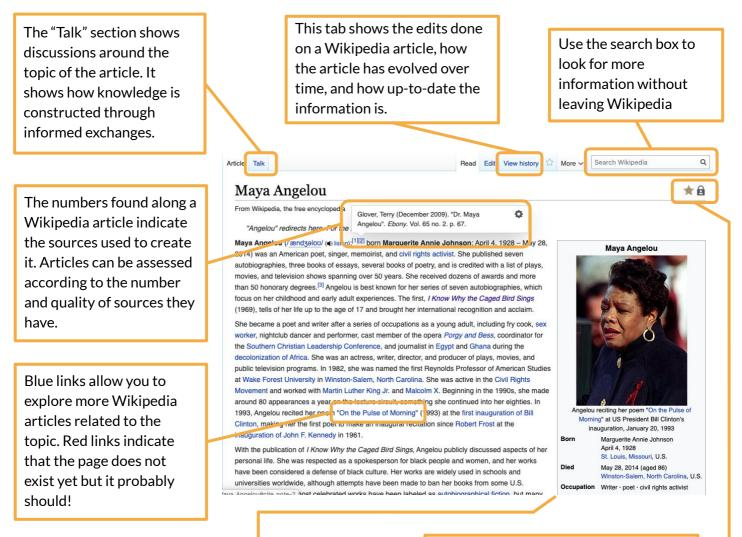
How can Wikipedia help you in the classroom?



Educators around the world are using Wikipedia to foster 21st century skills in their students. From improving articles about local landmarks to creating biographies of notable professionals, teachers and students are editing Wikipedia to enhance their learning experience and contribute to free knowledge. Wikipedia can be a powerful tool for helping students understand how knowledge is constructed, the knowledge gaps found on digital content, and how to critically evaluate the information they find online.

Anatomy of a Wikipedia article

Let's explore the different elements that are generally part of a Wikipedia article. They can provide you and your learners with pointers for a more critical approach to the information you consume online and offline.



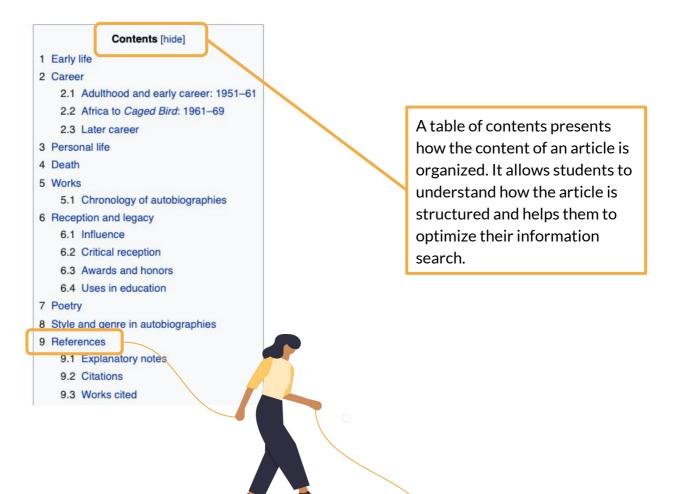
The lead section summarizes the article's key points. It provides the students with an overview of the topic.

There are badges that highlight articles as "good" or "featured" content. Similarly, warning banners indicate areas of improvement for an article, citations needed, or potential conflicts.



Anatomy of a Wikipedia article

As you keep exploring a Wikipedia article you will find more elements that can help your students to structure their search for information and to expand their sources.



This section compiles all the sources cited in an article. It can also contain notes clarifying or expanding on information contained in the article. Students can use this section to expand their search for information beyond Wikipedia and find academic sources that they can include in their own research. Wikipedia should only be the beginning of their journey.

References [edit]

Explanatory notes [edit]

- Angelou wrote about Vivian Baxter's life and their relationship in Mom & Me & Mom (2013), her final installment in her series of seven autobiographies.
- 2. A According to Angelou, Annie Henderson built her business with food
- stalls catering to black workers, which eventually developed into a store.^[9]
- A The correct Greek spelling of Angelou's husband name is probably "Anastasios Angelopoulos".^[28]
- A Reviewer John M. Miller calls Angelou's performance of her song "All That Happens in the Marketplace" the "most genuine musical moment in the film".^[34]
- A In Angelou's third book of essays, Letter to My Daughter (2009), she credits Cuban artist Celia Cruz as one of the greatest influences of her singing career, and later, credits Cruz for the effectiveness and impact of Angelou's poetry performances and readings.^[36]
- A Guy Johnson, who as a result of this accident in Accra and one in the late 1960s, underwent a series of spinal surgeries. He, like his mother, became a writer and poet.^[46]
- Angelou called her friendship with Malcolm X "a brother/sister relationship".^[49]

Citations [edit]

- 1. ^ "Maya Angelou" 군. SwissEduc.com. December 17, 2013. Archived from the original & on December 17, 2013.
- A Glover, Terry (December 2009). "Dr. Maya Angelou". *Ebony*. Vol. 65 no. 2. p. 67.
- 3. ^ ^{a b} Stanley, Alessandra (May 17, 1992). "Whose Honor Is It, Anyway" @. The New York
- 71. ^A McGrath, Kim (June 2, "Remembering Dr. Maya *Center*. Wake Forest Uni June 2, 2014.
- 72. ^{A a b c} Manegold, Cather 1993). "An Afternoon with Wordsmith at Her Inaugu

Indicators of quality on a Wikipedia article



Positive indicators:

- It contains several references from reliable sources.
- It has an informative and clear lead section.
- It covers different relevant aspects of one topic.
- It presents balanced and organized content.
- It is written from a neutral point of view.

Negative indicators:

- It does not have any references.
- It has a warning banner.
- It contains spelling or grammatical errors.
- It contains outdated information about a current topic.
- It contains unsourced opinions and value statements.

Luckily, all of these can be improved!



Try it yourself!

Visit the Wikipedia articles below and make an initial assessment of their quality based on the positive and negative indicators presented:

- Julia Gillard
- Frederick Rousseau
- <u>East Timor</u>

Integrating Wikipedia in the classroom

UNESCO's Media and Information Literacy (MIL) framework⁽²⁾ highlights three main competencies that can help foster critical engagement on digital platforms and a responsible digital citizenship. These three competencies are: **access**, **evaluation**, and **creation** of information.

Teachers can use Wikipedia to help their students develop MIL competencies by learning to: establish their information needs; search for information from diverse sources; evaluate information and media content; and understand how information is created. As a consequence, students gain agency in the digital space and their information consumption habits are improved. Additionally, students gain the foundations needed to have a more active role contributing content to Wikipedia in the future - they can go from passive consumers of information to active creators of knowledge for the common good.

Below you can find some guiding questions to help your students develop the first two competencies in the UNESCO MIL framework using Wikipedia.



Guiding students to find what they're looking for:

- Determine what they don't know What do you want to *learn*?
- Refine their search terms What questions and keywords can lead you to the information you're looking for?
- □ Use multiple search engines Where is the search button on Wikipedia? Where else can you find this information?
- Follow hyperlinks What else can you learn about this topic?
 What are some connected concepts that can help you to understand this topic better?

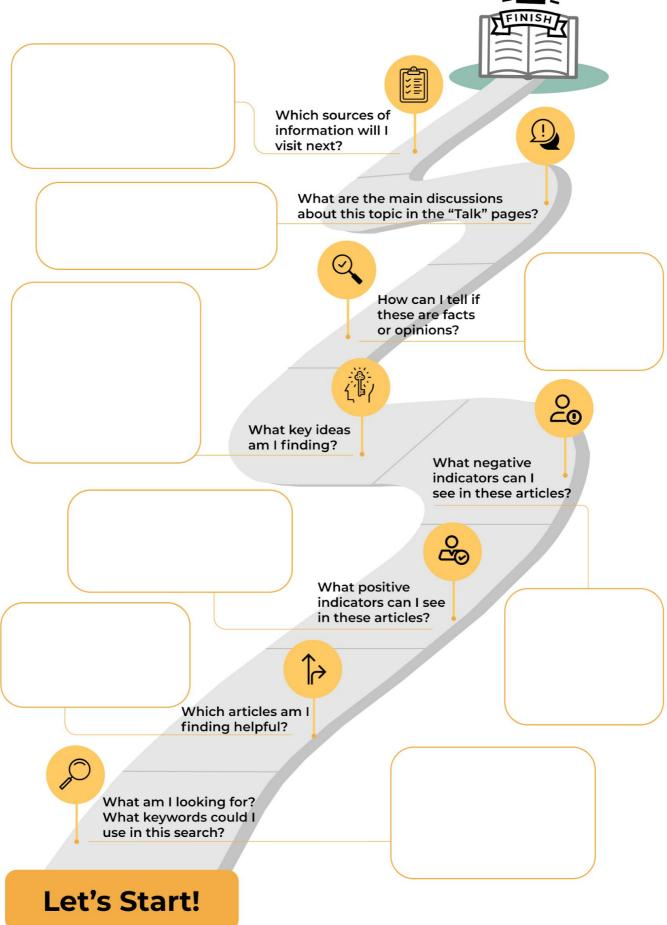
Guiding students to evaluate the information they find:

- □ Identify the sources in the <u>References</u> section Where is this information coming from? Are these sources reliable?
- □ Find more details in the <u>View History</u> section *Is this* information up to date? Are there many people working on it?
- Look for indications in the <u>Warning Banners</u> What is missing from this article? How can it be improved?
- Pay attention to the language style and intention Is it using a neutral point of view? Is it expressing unsourced opinions or value statements over facts?
- Refer to past and current conversations on the <u>Talk</u> page -What information is being contested? What discussions have taken place around this topic?

In the next section you will find the "Knowledge Quest". This activity is designed for students to reflect on and document their journey navigating Wikipedia as they access and evaluate the information they need to solve a query.

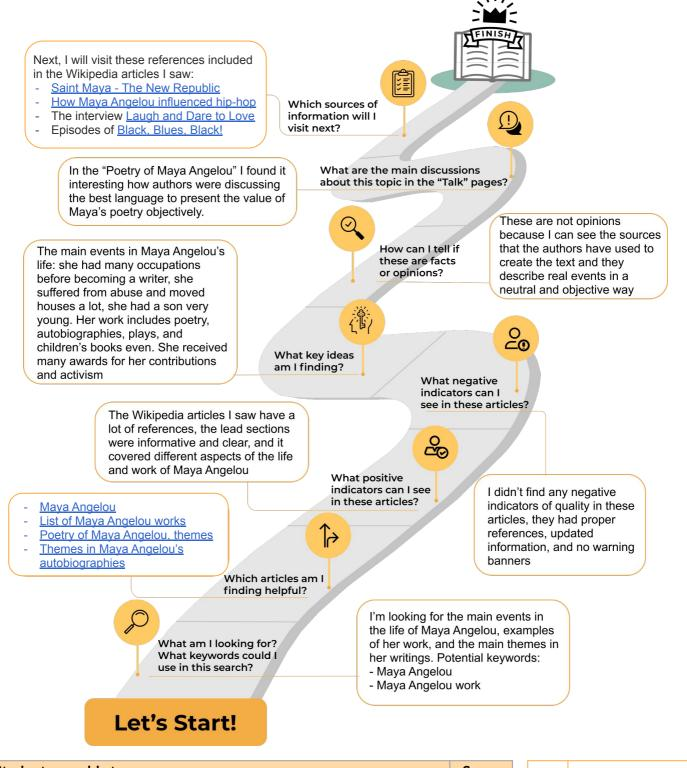
My Knowledge Quest

Instructions: Use this worksheet to document your search for information on Wikipedia. Answer each question in the corresponding box to reach the "Finish" line. Compare your findings with your classmates!



My Knowledge Quest - Example and rubric

Here you can find an example of a completed Knowledge Quest worksheet and a suggested rubric to evaluate the activity. Adapt and change accordingly!




Students are able to	Score	3	Clear demonstration of understanding
Identify search parameters and relevant keywords		5	
Examine the article using positive and negative indicators of quality		2	Some demonstration of understanding
Summarize the information they find to answer their original query		1	Unable to complete the task
Determine if the article contains facts or opinions			
List other sources of information to continue their research			

Additional resources:

- "My Knowledge Quest" editable version: <u>Available on Wikimedia Commons</u> (https://w.wiki/WMB)
- More lesson plans for incorporating Wikipedia in the classroom: <u>Remote learning</u> <u>using Wikimedia projects</u> (https://w.wiki/MZL)
- Other activity suggestions: <u>#EduWiki challenges</u> (https://tinyurl.com/y9bxvdww)
- Motivational video: Knowledge belongs to all of us (https://w.wiki/WLP)
- John Green's guide to using Wikipedia: <u>Crash Course Navigating Digital</u> <u>Information</u> (https://youtu.be/ih4dY9i9JKE)
- Wikimedia education stories: <u>This Month in Education</u> (https://w.wiki/Dfq)
- Find Wikipedians in your country: <u>Wikimedia movement affiliates</u> (https://w.wiki/WLR)

References:

- 1. Giles, J. Internet encyclopaedias go head to head. *Nature* 438, 900–901 (2005). https://doi.org/10.1038/438900a
- 2. UNESCO. (2019). Media and Information Literacy. Retrieved 7 July 2020, from <u>https://en.unesco.org/themes/media-and-information-literacy</u>



This open educational resource is registered under a CC BY-SA 4.0 license. You are free to download, share, reuse, remix, and adapt it.



Thank you for your interest in Wikipedia!

We hope you enjoyed this resource! This is a sample of a teacher training toolkit in development that will be available in early 2021. Do you want to stay updated on this project? Subscribe to our mailing list!

Share your experiences using this resource and keep engaging with the sum of all knowledge through the Wikimedia projects.

Click on the icons below to visit our channels or go to https://education.wikimedia.org



